
2023 Annual Listing OBLIGATED PROJECTS



Federal Fiscal Year 2023 October 1st, 2022 - September 30th, 2023 Acadiana Metropolitan Planning Area



INTRODUCTION

The Acadiana Metropolitan Planning Organization (AMPO) is housed under the Acadiana Planning Commission (APC) and is the regional planning body for the Acadiana area. MPOs are designated for census defined urbanized areas with a population greater than 50K. MPOs that have a population greater than 200,000 residents are designated as a Transportation Management Areas (TMA). MPOs are tasked with certain core functions related to transportation planning as per the Code of Federal Regulations via the federal reauthorization of transportation funding through the Infrastructure Investment and Jobs Act.

MPOs are required to maintain a Long-Range Transportation Plan with a 20-year horizon, a Congestion Management Process (CMP) and a Transportation Improvement Program (TIP), a 4-year short term allocation of federal, state, and local transportation funding. The allocation of transportation funding is based off a formula derived from the MPO area's population. This funding, along with all federal transportation funding allocated in the Metropolitan Planning Area (MPA), should be expended on projects and endeavors that support the AMPO's goals and objectives as laid out by the Metropolitan Transportation Plan.



PURPOSE OF THE ANNUAL LIST OF OBLIGATED PROJECTS

The annual list of obligated projects provides public information regarding the obligation of federal transportation funds in the Metropolitan Planning Area. The Code of Federal Regulations states the following:

§450.334 Annual listing of obligated projects.

(a)In metropolitan planning areas, on an annual basis, no later than 90 calendar days following the end of the program year, the State, public transportation operator(s), and the MPO shall cooperatively develop a listing of projects (including investments in pedestrian walkways and bicycle transportation facilities) for which funds under 23 U.S.C. or 49 U.S.C. Chapter 53 were obligated in the preceding program year.

Through cooperation with the DOTD, FHWA, and the Lafayette Transit System (LTS), a list of projects is derived annually which shows the types of Federal funds that have been obligated throughout the MPA for the previous Federal Fiscal Year (October 1st thru September 30th). This list details information such as project names, amount of funding spent, date on which the funding was spent, and other relevant information for the public and decision makers on transportation transactions in the MPA. Transit funding lists are derived from funding approved for expenditure in the previous fiscal year.

CATALOGUE OF FUNDING PROGRAMS

Fed Program Code Description	Description
CARBON REDUCTION PROG >200K	Carbon Reduction Program for AMPO Area
EMERGENCY RELIEF	Emergency Funds
EQUITY BONUS	Equity Bonus provides funding to States based on equity considerations
HIGHWAY INFRA BRIDGE	Bridge Replacement and Rehabilitation Program
HSIP	Highway Safety Improvement Program
HWY INFRA COVID>200K POP SUPP	Highway Infrastructure - COVID Supplemental for Areas Greater than 200K in Population
NATIONAL HIGHWAY PERF PROG	Provides support for the condition and performance of the National Highway System (NHS)
OFF-SYSTEM BRIDGE	Replace or rehab structurally deficient or functionally obsolete parish structures
PROTECT	Make surface transportation more resilient to natural hazards
RAIL HWY CROSS HAZARD ELIMINATION	Provides funds for the elimination of hazards at railway-highway crossings
RECREATIONAL TRAILS	Provide and maintain recreational trails for both motorized and non- motorized recreational trails use
REPURPOSED EARMARK	Repurpose certain funds originally earmarked for specific projects
STATEWIDE PLANNING	Establishes a cooperative, continuous, and comprehensive framework for making transportation investment decisions
STBG - URBANIZED >200K	Program funds for AMPO Area
STBG-FLEX	Flexible funding for transportation projects
TRANS ALTERNATIVES >200K	Transportation Alternatives funding for AMPO area
VULNERABLE USER SAFETY	Requirement that states where vulnerable road users make up 15% or more
	of traffic fatalities spend 15% or more of HSIP funds on projects to improve VRU safety

DIVISION OF PROJECT TABLES

Projects have been divided into four categories: projects sponsored by DOTD, MPO projects sponsored by Local Public Agencies, Local Road Safety projects sponsored by Local Public Agencies, and other federal funding projects sponsored by Local Public Agencies. The MPO's funding that is directly controlled by the Policy Board is the STP>200k (a suballocation from DOTD of FHWA's Surface Transportation Block Grant program).

MULTI-PARISH TRANSACTIONS

Federal Funds Amount		Requested in		Project Description		Fed Program Code Description	Parish	Local Agency
\$		\$19,800,000		H.012174	I-10:JEFF DAV PL-I-49 (OGFC/SLAB REPAIR)	NHPP	Acadia/Lafayette	
\$	12,323,577	\$ 10,384,000	\$ (1,939,577)	H.009629	US 90: RR JCT - PINHOOK, LA 92 - LA 88	NHPP	Lafayette/St. Martin/Iberia	
\$	3,940,284	\$ 689,000	\$ (3,251,284)	H.013767	SIGNS & MARKINGS (ST LANDRY & ST MARTIN)	HSIP	St. Landry/St. Martin	St. Landry/St. Martin
\$	41,373			H.013527	REPAIRS TO VERMILION RIVER BRIDGES (HBI)	STBG-FLEX	Vermilion/Lafayette	
\$	1,013,590			H.010353	US 167: ACCESS MANAGEMENT (LFT TURN LNS)	HSIP	Vermilion/Lafayette	
\$	(23,419)			H.972385	ACADIANA MPO TRANS PLAN SFYS 2021/2022	STATEWIDE PLANNING	Region	
\$				H.015068	BNSF SEVERAL RR XINGS (DIST 03)	RAIL HWY CROSS HAZARD ELIMINATION	Region	
\$	(33,667)			H.012781	BNSF SEVERAL RR XINGS (LAFAYETTE)	RAIL HWY CROSS HAZARD ELIMINATION	Region	
\$	(567,466)			H.013822	DIST. 03 RUMBLESTRIPS (NORTH)	HSIP	Region	
\$	462,909			H.015148	DISTRICT 03 SAFETY INVESTMENT PLAN	HSIP	Region	
\$	(226,438)			H.004490	STAGE 0 STUDY FOR VARIOUS ROUNDABOUTS	STP>200K	Region	
\$1	16,930,745	TOTAL						

IBERIA TRANSACTIONS

	deral Funds ount	Funds Requested in TIP/STIP	Funds Remaining	Project Number	Project Description	Fed Program Code Description	Parish	Local Agency
\$	747,517	\$ 272,000	\$ (475,517)	H.013083	JEFFERSON ISLAND SIDEWALK	VULNERABLE USER SAFETY	Iberia	Iberia
\$	7,242,566	\$ 3,079,000	\$ (4,163,566)	H.011781	LA 675 & LA 87 IMP. IN NEW IBERIA (RT)	STBG-FLEX/PROTECT/NHPP	Iberia	
\$	43,759	\$ 1,375,200	\$ 1,331,441	H.014216	LA 682: NORRIS CANAL & CREEK BRIDGES	OFF-SYSTEM BRIDGE	Iberia	
\$	(70,133)	0.00	\$ (102,101)	H.002765.6	LA 86: LA 347 - LA 31	STBG-FLEX	Iberia	
\$	2,555,491	\$ 948,000	\$ (1,607,491)	H.013770	LRSP SIGNING AND STRIPING (IBERIA)	HSIP	Iberia	Iberia
\$	231,025			H.015512.5	MULLINS ROAD OVER TETE BAYOU	OFF-SYSTEM BRIDGE	Lafayette	Lafayette
\$	3,269,688	\$20,240,000	\$ (7,355,813)	H.013265	US 90: LA 14 - LA 83	COVID>200K/NHPP	Iberia	
\$1	14,019,914	TOTAL						

LAFAYETTE TRANSACTIONS

Fede Amo	ral Funds unt	Funds Requested in TIP/STIP	Funds Remaining	Project Number	Project Description	Fed Program Code Description	Parish	Local Agency
\$	231,025			H.015515	ANDOVER ROAD OVER INDIAN BAYOU LATERAL	OFF-SYSTEM BRIDGE	Lafayette	Lafayette
					BAYOU PARC PERDU AND		,	,
\$	296,575	\$ 2,000,000	\$ (458,097)	H.002151	CREEK BRIDGES	STBG FLEX	Lafayette	
\$	103,693	\$ 3,480,000	\$ 2,831,578	H.002735	BAYOU VERMILION BRIDGE	ON-SYSTEM BRIDGE	Lafayette	
\$	795,034	\$ 959,200	\$ 164,166	H.013517	E ST PETER ST AND N CHURCH ST SIDEWALKS	CARBON REDUCTION PROG >200K	Lafayette	Carencro
\$	231,025			H.015511	E. MARTIAL AVE. OVER COULEE	OFF-SYSTEM BRIDGE	Lafayette	Lafayette
\$	40,000	\$ 708,000	\$ (205,571)	H.012880	HAPSBURG LANE / COULEE I-10, US 90 & 167:	OFF-SYSTEM BRIDGE	Lafayette	Lafayette
	(0.070)				OVERHEAD SIGN			
\$	(8,070)			H.013851	UPGRADE	NHPP	Lafayette	
\$	4,262,393	\$106,580,000	\$ 53,185,870	H.003003	I-10: E. JCT. I-49 TO LA 328 I-10: I-10 OVER I-49	NHPP	Lafayette	
\$	457,483			H.015412	EMERGENCY BR REPAIRS	NHPP	Lafayette	
					I-49 INTERCH:LA726/LA98/PON			
\$	580,988	\$3,327,300	\$ (2,662,791)	H.003459	T DES MOUTON	HSIP	Lafayette	
\$	8,265	\$97,678,000	\$71,203,393	H.002868	INTERCHANGE	NHPP	Lafayette	
\$	70,157			H.011235	I-49 SOUTH @ VEROT SCHOOL ROAD	NHPP	Lafayette	
•	45.245	¢ 1071000	¢ 4 707 274	11042522	LA 1252: BAYOU PT BRULE			
\$	45,315	\$ 1,871,000	\$ 1,797,371	H.012533	BRIDGE LA 182: 1.8 MI N LA 723 -	STBG-FLEX	Lafayette	
\$	(223,410)	\$ 300,000	(\$2,558,802)	H.012915	0.4 MI S LA 98 LA 3025: COULEE MINE	STBG-FLEX	Lafayette	
\$	114,870	\$ 104,000	\$ (10,870)	H.014554	SCOUR REPAIR	EMERGENCY RELIEF	Lafayette	
\$	160,875	\$ 300,000	\$ 52,264	H.012914	LA 3073: AMBASSADOR @ VEROT-CHEMIN-BONIN	NHPP	Lafayette	
\$	578,731	\$ 96,000	\$ (482,731)	H.012890	LA 3073: MEDIAN IMPROVEMENTS	NHPP	Lafayette	
\$	400,554	\$ 1,220,000	\$ 819,446	H.013941	LA 724: ROUNDABOUT @ LANDRY RD	HSIP	Lafayette	
\$	115,832	\$ 700,000	\$ (2,626,669)	LI 012260	LA 93: US 90 - BENOIT PATIN RD	STBG-FLEX	Lafayette	
Þ	115,652	\$ 700,000	\$ (2,020,007)	H.013360	LAFAYETTE	STBG-FLEX	Lafayette	
\$	800,080	\$ 951,000	\$ (1,018,248)	H.006538	CONSOLIDATED GOVT SIDEWALKS	HSIP	Lafayette	Lafayette
\$	(15,647)	\$ 1,000,000	\$ (474,743)	H.007233	LAFAYETTE MPO NON STATE PVT MARKING	STP>200K	Lafayette	Lafayette
					LAFAYETTE PARISH NON-			
\$	1,569,658	\$ 1,496,000	\$ (73,658)	H.015018	STATE PVMT MARKINGS	STP>200K	Lafayette	Lafayette
\$	15,770			H.004273	SECTION - I-49	NHPP	Lafayette	
\$	1,836,520	\$ 421,600	\$ (1,414,920)	H.010557	LAJAUNIE RD / LATERAL 1 BAYOU ST. CLAIR	OFF-SYSTEM BRIDGE	Lafayette	Lafayette
\$	328,969	\$ 204,000	\$ (332,285)	H.012800	LOCAL ROADS (LAFAYETTE)	HSIP	Lafayette	Lafayette
						RECREATIONAL		
\$	22,500	\$ 131,200	\$ 108,700	H.013913	MONCUS PARK TRAIL PINHOOK @ VEROT PED	TRAILS	Lafayette	Lafayette
\$	4,488			H.015203	IMPR (LAF)	HSIP	Lafayette	Lafayette
\$	(0)			H.006531	ROUNDABOUT AT GIRARD PK AND HOSPITAL DR	STP>200K	Lafayette	Lafayette
					ROUNDABOUT ON LA 342			
\$	(10,000)			H.002163	AT LA 724	HSIP	Lafayette	
\$	231,025			H.015514	COULEE UNIV AV PH1:100' S RR-500'	OFF-SYSTEM BRIDGE	Lafayette	Lafayette
\$	198,002	\$1,600,000	\$1,401,998	H.013025	S I-10 EB RMP	STP>200K	Lafayette	Lafayette
		TOTAL	1					

ST. LANDRY FUNDING TRANSACTIONS

Federal Funds Amount	Funds Requested in TIP/STIP		Project Number	Project Description	Fed Program Code Description	Parish	Local Agency
\$ 6,905,527	\$6,554,900	(\$350,627)	H.014537.6	LA 182: LAFAYETTE P/L - LA 754	STP>200K/STBG-FLEX	St. Landry	St. Landry
\$6,905,527	TOTAL						

ST. MARTIN FUNDING TRANSACTIONS

deral Funds ount	Funds Requested in TIP/STIP	Funds Remaining	Project Number	Project Description	Fed Program Code Description	Parish	Local Agency
\$ (13,194)	\$975,000	\$ (56,867)	H.007485	CADE FARM SEEDBANK BLDG RENOVATION	TAP>200K	St. Martin	St. Martin
\$ 719,737	\$1,098,062	\$ (842,805)	H.012863	CYPRESS ISLAND HWY PAVEMENT PRESERVATION	STP>200K	St. Martin	St. Martin
\$ 572,453	\$1,233,600	\$ 661,147	H.012618.5	LA 347 DRAINAGE IMPROVEMENTS	PROTECT	St. Martin	
\$ 10,126,747	\$3,026,340	\$ (7,100,407)	H.014492	LA 347: LA 350 - LA 351	STBG-FLEX/HSIP	St. Martin	
\$ (305,769)			H.009456	LA 347: ROUNDABOUT @ MELANCON RD.	HSIP	St. Martin	
\$ 5,879,254	\$5,016,000	\$ (863,254)	H.014415	LA 352 DRAINAGE IMPROVEMENT	PROTECT	St. Martin	
\$ 72,476	\$7,260,880	\$ (250,663)	H.013516	LA 353: LA 94 TO CYPRESS ISLAND HWY	REPURPOSED EARMARK	St. Martin	
\$ (331,075)	\$3,195,000	\$ 1,508,106	H.010207	LA 94: LA 353 - LA 328	STBG FLEX/NHPP	St. Martin	
\$ 770,729	\$1,800,000	\$ 1,029,271	H.014560	LA 94: VERMILION RIVER BRIDGE REPL.	STBG-FLEX	St. Martin	
\$ (109,840)			H.012574	LA 96: LA 182 - 0.56 MI. W. OF LA 31	STBG-FLEX	St. Martin	
\$ 17,381,519	TOTAL						

VERMILION FUNDING TRANSACTIONS

F	Fede und		Funds Requested in TIP/STIP	Funds Remaining	Project Number	Project Description	Fed Program Code Descriptio n	Parish	Local Agency
:	\$3	848,062	\$3,080,000	\$(717,541)	H.013515	LA 92: PAVEMENT PRESERVATION	STP>200K	Vermilion	Vermilion
:	\$1	197,819	\$168,000	(\$340,261)	H.013014.	LOCAL ROAD SIGNING (VERMILION)	HSIP	Vermilion	Vermilion
	\$ 54	45,881	TOTAL						

SUMMARY BY PARISH

Federal Funds Amount	Parish
\$14,019,914	Iberia
\$13,242,700	Lafayette
\$6,905,527	St. Landry
\$17,381,519	St. Martin
\$16,930,745	Multi-Parish
\$545,881	Vermilion
\$69,026,285	TOTAL

AMPO FUNDING TRANSACTIONS

Project		Federal
Project Number	Project Description	Funds
Number		Amount
H.013517	E ST PETER ST AND N CHURCH ST SIDEWALKS	\$795,034
H.013265	US 90: LA 14 - LA 83	\$2,460,025
H.004490	STAGE 0 STUDY FOR VARIOUS ROUNDABOUTS	-\$226,438
H.006531	ROUNDABOUT AT GIRARD PK AND HOSPITAL DR	\$0
H.007233	LAFAYETTE MPO NON STATE PVT MARKING	-\$15,647
H.013025	UNIV AV PH1:100' S RR-500' S I-10 EB RMP	\$198,002
H.013515	LA 92: PAVEMENT PRESERVATION	\$348,062
H.013516	LA 353: LA 94 TO CYPRESS ISLAND HWY	\$0
H.014537	LA 182: LAFAYETTE P/L - LA 754	\$2,618,818
H.015018	LAFAYETTE PARISH NON-STATE PVMT MARKINGS	\$106,844
H.015018	LAFAYETTE PARISH NON-STATE PVMT MARKINGS	\$1,462,814
H.012863	CYPRESS ISLAND HWY PAVEMENT PRESERVATION	\$719,737
TOTAL	\$8,467,251	

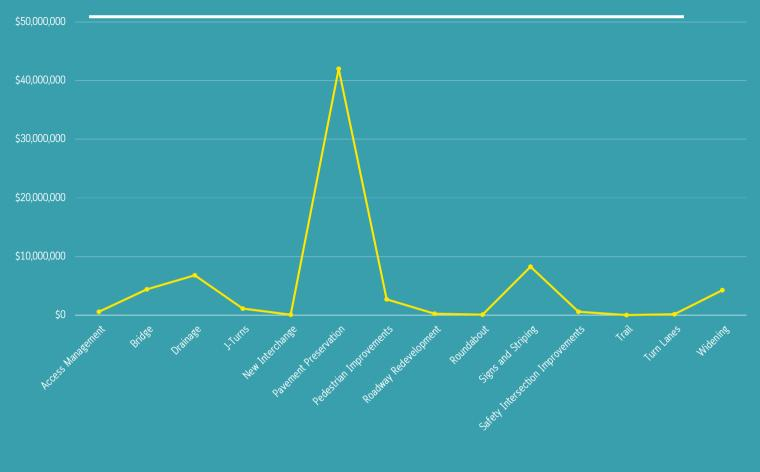
SAFETY FUNDING TRANSACTIONS

Project	Broingt Description	Fed	eral Funds	
Number	Project Description	Amo	ount	
H.002163	ROUNDABOUT ON LA 342 AT LA 724	\$	(10,000)	
H.003459	I-49 INTERCH:LA726/LA98/PONT DES MOUTON	\$	580,988	
H.006538	LAFAYETTE CONSOLIDATED GOVT SIDEWALKS	\$	800,080	
H.009456	LA 347: ROUNDABOUT @ MELANCON RD.	\$	(305,769)	
H.010353	US 167: ACCESS MANAGEMENT (LFT TURN LNS)	\$	1,013,590	
H.012800	LOCAL ROADS (LAFAYETTE)	\$	328,969	
H.013014	LOCAL ROAD SIGNING (VERMILION)	\$	197,819	
H.013083	JEFFERSON ISLAND SIDEWALK	\$	747,517	
H.013767	SIGNS & MARKINGS (ST LANDRY & ST MARTIN)	\$	3,940,284	
H.013770	LRSP SIGNING AND STRIPING (IBERIA)	\$	2,555,491	
H.013822	DIST. 03 RUMBLESTRIPS (NORTH)	\$	(567,466)	
H.013941	LA 724: ROUNDABOUT @ LANDRY RD	\$	400,554	
H.014492	LA 347: LA 350 - LA 351	\$	5,605,516	
H.014492	LA 347: LA 350 - LA 351	\$	239,536	
H.015148	DISTRICT 03 SAFETY INVESTMENT PLAN	\$	462,909	
H.015203	PINHOOK @ VEROT PED IMPR (LAF)	\$	4,488	
	TOTAL	\$ 15,994,507		

TRANSIT ELEMENT

	Lafayette Urbanized Area - (Finar				
Project Number	FY2023 (BEGIN OCT. 2022) PUBLIC TRANSIT EL Project Description Section Number		FTC Federal	State	Total
	SECTION 5307 FORMUL	A GRANT			
	Operating Assistance	1,700,000	1,400,000	0	3,400,00
	Bus and Bus Related Activities:				
	Bus Replacement	250,000	1,416,700	0	1,666,70
	Non-fixed Route ADA Paratransit Service	55,000	220,000	0	275,00
	Terminal, Preventative Maint	70,000	280,000	0	350,00
	Passenger Amenities	5,000	20,000	0	25,00
	Subtotal by Funding Source (FTA)	\$2,080,000	\$3,336,700		\$5,716,70
	SECTION 5339 CAPITAL A	SSISTANCE			
	Bus Replacement	100,000	400,000	0	500,00
	Subtotal by Funding Source (FTA)	\$100,000	\$400,000	\$0	\$500,00
	LoNo GRANT				
	Low Emission Bus	181,250	725,000	0	906,25
	Alternate Fuel Infrastructure	10,000	40,000	0	50,00
	CNG Facility Renovation	125,000	500,000	0	625,00
	Subtotal by Funding Source (FTA)	\$316,250	\$1,265,000		\$1,581,25
	BUS AND BUS FACILITIES	INVESTMENT			
	Bus Replacement	187,500	750,000	0	937,50
	Transit Parking Facility	300,000	1,200,000	0	1,500,00
	Transit Substation	450,000	1,800,000	0	2,250,00
	Subtotal by Funding Source (FTA)	\$937,500	\$3,750,000		\$4,687,50
	SECTION 5310 ENHANCED MOBILITY OF SENIORS AN	ID INDIVIDUALS WITH DISABILITIES			
	Lafayette Council on Aging Operating Assistance		23,169	0	23,16
	Arc of Acadiana - Lafayette Operating Assistance			0	
	Arc of Acadiana - Lafayette 16-28 Bus Replacement				
	Iberia Parish Council on Aging Operating Assistance		10,500	0	50,00
	St. Mary ARC, Inc/Center of Hope				
	St. Mary ARC - 12-28 Bus Replacement			0	
	Subtotal by Funding Source (FTA)	\$0	\$33,669	0	\$73,16
	SECTION 5311 RURAL TRANSIT A	SSISTANCE GRANT			
	Evangeline/City of Ville Platte Council on Aging		386,000	0	,
	Iberia Parish SMILE		449,000	0	449,00
	St. Landry Parish Government Council on Aging		200,000	0	200,00
	St. Martin Parish Government Council on Aging		221,000	0	221,00
				0	
	Vermilion Policy Jury		239,000	0	239,00
	Subtotal by Funding Source (FTA)	\$0	\$1,495,000	0	\$1,495,00
irand Total by Fu	Inding Source (FTA)	\$3,433,750	\$10,280,369	0	\$14,053,61

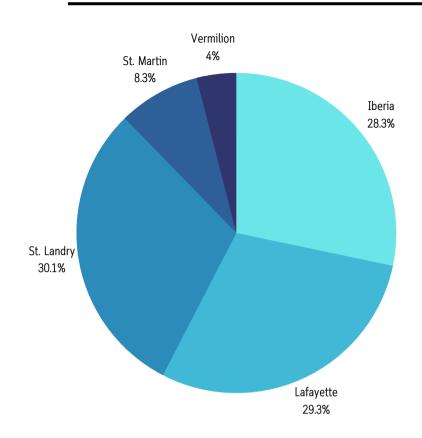
FUNDING BY PROJECT TYPE



EQUITY ANALYSIS AND SUMMARY

The MPO staff used geospatial analysis tools to review the federal investments in Acadiana to gauge if DOTD and the MPO are reaching the federal goal of 40% investments in disadvantaged areas. Of the federal funds expended in 2023, 94% were in or on the boundary in Census Tract that is designated as US DOT Transportation Disadvantaged Community .Of the Acadiana MPO's funding that is directly controlled by the Policy Board (STP>200K), 99% of funds were expended in a designated Disadvantaged Community Census Tract.

Overall federal funds expended in the AMPO region in FY 2023 totaled \$69,041,174, down from \$148,532,031 in FY 2022 but similar to 2021's \$67,927,838 federal funding. However, the total of all funds, including state cash, totaled \$168,095,836, closer to FY 2022's \$180,778,805 total of all funds.



FUNDING BY PARISH -MPO ONLY FUNDING

FUNDING BY PARISH - ALL FEDERAL FUNDING

